Singland



Sing Solfa is brought to you by Inner Hearing. For more information, please visit innerhearing.org.

This work is licensed under the Creative Commons Attribution-NonCommercial-NoDerivatives 4.0 International License.



Sol-Mi Songs

Lessons

1 Star Light, Star Bright
Part 1: High/Low Sounds
Part 2: Intro to Hand Signs
2 One, Two, Buckle My Shoe
3 Game: Clap Your Hands
4 Review: Cobbler, Cobbler

Welcome to Unit 2!

These lessons are suitable for those who have learned all of the songs in Unit 1 and/or have basic singing experience. The lessons are meant to be repeated more than once. You may stay on each one for as long as you wish.

Lesson 1 Part 1

Star Light, Star Bright

High/Low Sounds

This is part one for the song Star Light, Star Bright. It focuses on high and low sounds. Part two introduces solfa syllables and hand signs.





Listening Example: https://www.youtube.com/watch?v=mz2yFJ133Pg

Lesson 1 Part 2

Star Light, Star Bright

Intro to Hand Signs

This is part two for the song Star Light, Star Bright. It introduces solfa syllables and hand signs. See part one for practice with high and low sounds. See part one for the notation with the original lyrics. This is a version with the solfa syllables written in. This version is for parent use only—students should be learning by following/listening and not by reading the syllables.






*Please note that the syllable is written "sol" but is pronounced "so."

Listening Example: https://www.youtube.com/watch?v=UBKOMdK7kcc

Lesson 2

One, Two, Buckle My Shoe



Game: Clap Your Hands



Sing additional verses by making up your own actions. (Stomp your feet, spin around, etc.)

Listening Example: https://www.youtube.com/watch?v=p Nz10GYdyo

Lesson 4

Review Song: Cobbler, Cobbler

In Unit 1 we learned the song Cobbler, Cobbler with actions. Now we are ready to sing the song with the solfa syllables and hand signs. Just as we have done with Star Light, Star Bright and One, Two, Buckle My Shoe, we can sing Cobbler, Cobbler with the syllables "Sol" and "Mi."

Here's the original version with lyrics:






Here's a version with the solfa syllables written in (this is for parent use only—students should follow a parent/teacher and not read the syllables themselves). See if you can use what you learned in earlier lessons to sing the songs with the solfa syllables and make the hand signs without the aid of a video.





Listening Example: https://www.youtube.com/watch?v=24Q5zaWNFqY

Sol-Mi-La Songs



Lessons

5 Rain, Rain, Go Away 6 Bye, Baby Bunting 7 Lucy Locket 8 Bobby Shaftoe

9 Game: Rise, Sally Rise


10 Review Songs: Doggie, Doggie

& Snail, Snail

Rain, Rain, Go Away

The Syllable La

"La" is a new syllable we are adding in this lesson. It is one note higher in pitch than sol. See either the video below or the <u>Hand Sign Chart</u> to learn how to make the sign for la. (The video and the chart show slightly different thumb placement. Both are acceptable.)



Listening Example: https://www.youtube.com/watch?v=9OBrAlXqfgw&feature=youtu.be&list=PLsg_9VM5Qrl35YkaOpdRzXCiVbT2J0sIM

Lesson 6

Bye, Baby Bunting





Listening Example: https://www.youtube.com/watch?v=ddWyxz a43k

Bobby Shaftoe

Lucy Locket










Game: Rise, Sally Rise



Listening Example: https://www.youtube.com/watch?v=IGlAb79aEmo

Lesson 10

Review Songs: Doggie, Doggie & Snail, Snail

In Unit 1 we learned the game songs Doggie, Doggie and Snail, Snail. Now we are ready to sing the song with solfa syllables and hand signs. These songs use three syllables: sol, la, and mi.


Here's the original version of Snail, Snail with lyrics:



Here's a version with the solfa syllables written in (this is for parent use only—students should follow a parent/teacher and not read the syllables themselves). See if you can use what you learned in earlier lessons to sing the songs with the solfa syllables and make the hand signs without the aid of a video.



Now see if you can apply the same steps to the song Doggie, Doggie.



Can you add the solfa syllables without having them written out for you? If you can (and you/your children are matching pitch fairly well), you are ready to move on to the next unit! (For help deciding if you are matching pitch, watch this video.)

Unit Resources

Video Links

Lesson 1 Star Light, Star Bright

Part 1: <u>High/Low Sounds</u>

Part 2: Intro to Hand Signs

Lesson 2 One, Two Buckle My Shoe

Lesson 3 Game: Clap Your Hands

Lesson 4 Review: Cobbler, Cobbler

Lesson 5 Rain, Rain, Go Away

Lesson 6 Bye, Baby Bunting

Lesson 7 <u>Lucy Locket</u>

Lesson 8 Bobby Shaftoe

Lesson 9 Game: Rise, Sally Rise

Lesson 10 Review: Doggie, Doggie & Snail, Snail

YouTube Channels:

Children of the Open Air
Music with Lindsey

Websites:

Singsolfa.com Littlesongster.com

Recommended Books and CDs:

Kodaly Resource Books

Folk song CDs

\$2.99 Audio Downloads